Macro Monthly

UBS Asset Management | Economic insights and asset class attractiveness October 2018

For global professional / qualified / institutional clients and investors and US retail clients and investors. For marketing purposes.



Erin Browne Head of Asset Allocation, Investment Solutions

Evan Brown, CFA Director Investment Solutions

Roland Czerniawski, CFA Associate Director Investment Solutions

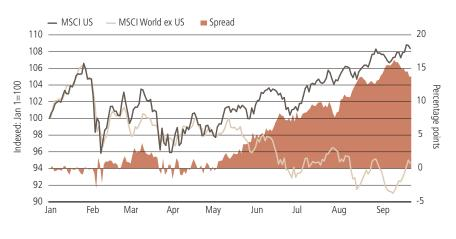
US equity outperformance: Should investors mind the gap?

Highlights

- Asset market divergence between the US and the rest of the world has been driven by de-synchronized global growth, escalating trade tensions and regional sector compositions.
- While periods of US equity outperformance are common, the scale of recent divergence is rare historically. But prior instances of comparable divergence do not provide a dependable guide as to when and how re-synchronization occurs.
- We do not yet see clear signs in the global economy to suggest that recent US outperformance is definitively over, even if its momentum may slow.
- We await signs that China's stimulus is taking effect in cushioning ex-US growth, and/or that trade tensions are beginning to meaningfully dent the US economy, before we are convinced that US and ex-US market performance will re-converge.

2018 has been a year of stark divergence in asset performance for the US versus the rest of the world (RoW). Year to date, the MSCI US equity index has outperformed the MSCI ex US by 13% in dollar terms (exhibit 1). The spread between 10-year nominal Treasury and bund yields has widened by 60 bps and now hovers near 30-year highs. And the dollar staged a powerful counter-trend rally, contributing to widespread weakness across emerging markets asset classes. In this Macro Monthly, we examine what is behind this widening asset divergence, what history tells us about these kinds of divergences, and and what we believe will be the likely drivers of relative performance over coming quarters.

Exhibit 1: MSCI US Equity vs. MSCI World ex US (in USD terms): Indexed to 100



Sources: Bloomberg LLC. Data as of Sept. 27, 2018.



The simplest explanation for US equity outperformance this year is economic divergence that has translated into equally divergent corporate earnings profiles. The synchronized global growth of 2017 ended abruptly earlier this year, with economic data disappointing in much of the rest of the world, in part driven by the lagged effects of Chinese deleveraging. Meanwhile, US economic growth accelerated on late-cycle fiscal stimulus (Exhibit 2). Against this backdrop US company profits have grown strongly - beating even upbeat expectations over the past few quarters - while corporate earnings outside of the US have stuttered and in the case of Europe, disappointed.

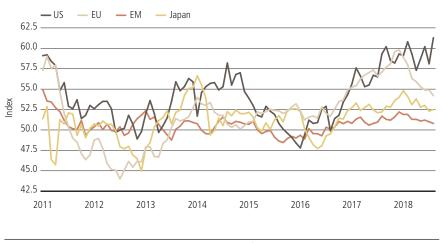
Increased trade tensions have also played a role, with the market judging that tit-for-tat escalation of tariffs will disproportionately affect more trade-dependent nations than the US. China is now engaging in monetary and fiscal stimulus to cushion its economy against the effects of prior de-leveraging and trade tensions, which could help offset some of the recent US-RoW growth imbalance.

Specifically within equities, the persistent outperformance of growth versus value is naturally beneficial to the US, where a higher percentage weight in fast-growing Information Technology companies relative to more value-heavy indexes like Europe and Japan will naturally favor US outperformance. Indeed, using an equal-sector weighted rather than market-capiltization weighted index comparison between the US and the RoW, one can see that much of the outperformance from the US over the last couple of decades can be attributed to the growing index weight of tech, which typically trades at a higher price-to-earnings multiple relative to other sectors (Exhibit 3).

What does history tell us?

We examined periods of US equity outperformance versus the RoW (Exhibit 4) and make a few observations. First, multi-quarter periods of US-RoW outperformance are not uncommon

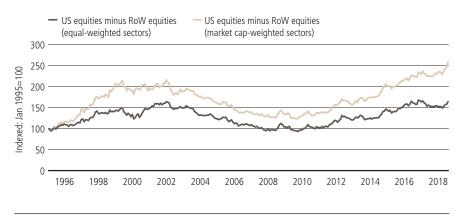
Exhibit 2: Global manufacturing PMIs



Sources: UBS Asset Management, Macrobond. Data as of August 31, 2018.

Exhibit 3: The growing weight of tech explains much of US outperformance over recent years

Relative performances (adjusted for volatility)



Sources: UBS Asset Management, Bloomberg LLC. Data as of August 31, 2018.

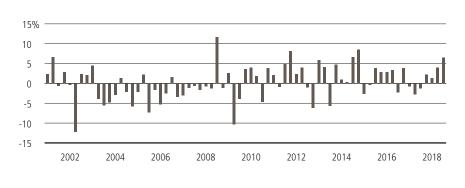
(nor are periods of RoW-US outperformance). That said, the magnitude of recent divergence (double-digit % outperformance) over two quarters, is fairly large relative to history. Since late 1990s, we have only seen two instances in which a separate six-month period had a divergence of greater than 10% (in earlier decades, such outperformance was more common). In both cases, we did not observe strong mean reversion in the following quarters; in fact, momentum can continue for some time, and since the post 2007-08 financial crisis period in particular, there were more periods of US outperformance than otherwise. In any case, simply looking at historical data can tell us how unusual certain behavior is relative to history, but it may not always be a great indication of the future. This is especially true if the underlying drivers of such behaviors change over time. As usual, our view on whether US outperformance is likely to continue will come down to our assessment of how we expect macro and financial themes to develop across regions versus what is currently priced in.

The outlook from here

At the moment we think the US is in the midst of a positive feedback loop between a robust economy and still accommodative financial conditions. Strong economic performance has boosted confidence to borrow and invest while broad financial conditions remain easy even amid Fed hikes. While we recognize that plenty of good news is in the price, and the economy is later cycle, we do not want to stand in the way of this 'positive reflexivity' until we see clear signs of a breakdown in leading indicators including business and consumer confidence. Perhaps this will be the case if the US business community more fully takes into account the impact of recent trade escalation and slows investment and employment plans, evidence of which we have yet to see. And while we recognize relative valuations between value and growth are extreme, we are not confident there is a powerful enough catalyst (such as materially higher rates or a spike in tech regulation) to reverse these trends in the near term. Note as well that despite another strong year of outperformance, US equities are now more attractive than they were after profits have grown faster than share prices have risen (as measured by the twelve month forward P/E ratio). This suggests that US equities can continue to perform, even if recent momentum moderates somewhat.

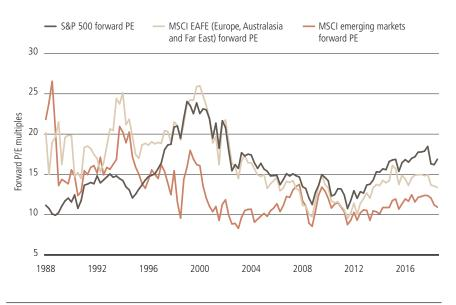
When looking at the rest of the world, we acknowledge that a lot of bad news is in the price, and that valuations have adjusted. And our thesis remains that overall global growth, including outside the US, will remain above trend as still easy monetary conditions in developed markets and China's monetary, fiscal and regulatory stimulus cushion growth against prior deleveraging and escalating trade tensions. Based on this outlook

Exhibit 4: Quarterly performance between US and RoW equity markets



Sources: UBS Asset Management, Macrobond, MSCI. Data as of August 31, 2018.

Exhibit 5: 12-month forward P/E by region



Sources: UBS Asset Management, Datastream. Data as of September 27, 2018.

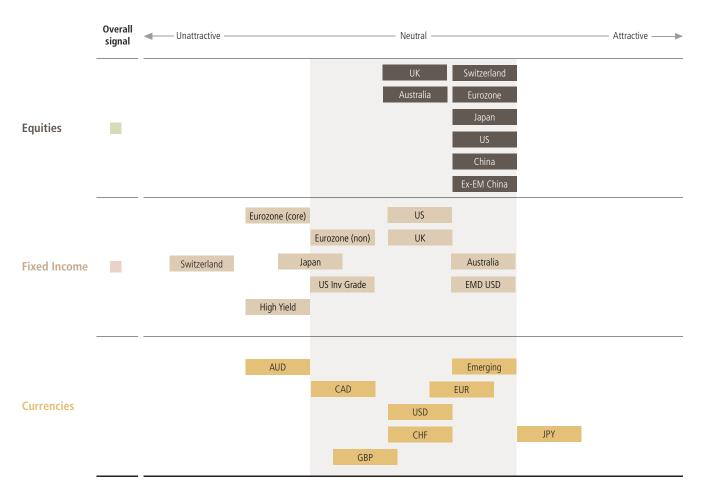
and more attractive valuations, we are constructive on Japan, emerging markets and Europe over our 12-month tactical horizon. But in order to move materially overweight these regions relative to the US, we want to see more evidence of growth stabilization, which has been tentative so far. Over the coming quarter, we are keeping a close eye on China's credit data, raw industrial commodity prices, and ex-US developed market consumer and business confidence as key indicators of growth stabilization. And of course, geopolitical risks such as potential further trade escalation and an exacerbation of tensions between Italy and European authorities bear close monitoring.

The bottom line: Asset allocation

On a global basis, we remain constructive on equities given above-trend global growth, still easy financial conditions, and limited recession risks over the next year. But despite strong US outperformance year to date and less attractive valuations compared to other regions, we are not looking to be actively underweight the US versus Europe, EM or Japan at the moment. Our focus remains on economic data: If we see genuine signs of stabilization in China and ex-US developed markets, or perhaps a greater appreciation of tariff risks in the US economy, we would be more inclined to shift relative preferences. Likewise, a durable pickup in inflation in Europe and Japan would give us more conviction in entering bond convergence trades, to take advantage of historically wide spreads. Ultimately we expect the time for convergence to come, but we are not convinced it has arrived just yet.

Asset class attractiveness

The chart below shows the views of our Asset Allocation team on overall asset class attractiveness, as well as the relative attractiveness within equities, fixed income and currencies, as of September 30, 2018.



Source: UBS Asset Management Investment Solutions Asset Allocation team as at September 30, 2018. Views are provided on the basis of a 12-18 month investment horizon, are not necessarily reflective of actual portfolio positioning and are subject to change. For illustrative purposes only.

Overall signal =

Positive 🖌 🕨 Negative

Asset Class	Overall signal	UBS Asset Management's viewpoint
US Equities		 While the US economic cycle is mature, both consumer spending and corporate capital expenditure appear well supported by recent tax reform. The latter in particular gives grounds for optimism in future US productivity growth and in the sustainability of the cycle. Stronger-than-expected corporate earnings growth, rising M&A, improving manufacturing activity and increasing capital returns to shareholders are likely to remain key supports in the coming months. More importantly in our view, US equities remain attractively valued relative to bonds despite the recent rise in yields.
Global (Ex-US) Equities	•	 In Europe, the increased risk premium prompted by recent political developments in peripheral Europe will likely constrain upside potential until more clarity emerges around the fiscal intentions of the new Italian government. Despite these short-term headwinds, our longer-term base case remains positive, supported by demand growth that is still above-trend, and the potential support to earnings from balance sheet optimization. With political uncertainties around Abe's re-election gone, we view Japanese equities as attractive. On-going structural reforms support a higher rating while building economic momentum suggests the outlook for profits growth is stronger than markets are currently discounting.
Emerging Markets (EM) Equities including China	•	 Emerging market equities have struggled in recent months in the face of a strengthening USD, rising USD funding rates and rising geopolitical risks. We do not dispute that these factors present headwinds. But in aggregate, fundamental conditions remain relatively robust and the recent share price weakness across EM feels out of kilter with these fundamentals. We no longer have a clear preference for Asia (ex China) within the broader EM universe. In our view, attractive valuations are now at least partially countered by vulnerability to any escalation in the US/China trade war. We remain broadly positive on China. Any broadening of the current trade stand-off with the US is likely to hamper Chinese growth, but a gradual economic slowdown is already priced in and the Chinese authorities have already shown themselves willing to boost liquidity to help smooth the on-going economic transition. Chinese equities still trade at a PE discount to other markets and further market liberalization could prompt a rerating as international capital starts to flow into Chinese assets following the inclusion of onshore Chinese equities in MSCI's widely followed EM equity indices.
US Bonds		 US Treasury yields remain low by historical standards, but look attractive relative to most other developed government bond markets on an unhedged basis. In the absence of a material pick-up in inflation, yields are likely to remain range bound. Our overall assessment is neutral.
Global (Ex-US) Bonds	•	 In aggregate, we see global sovereign bonds outside of the US as unattractive. The ECB has committed to low rates into next year, so we see limited opportunity in Europe. Swiss bonds continue to look very overvalued and in our view they have an increasingly asymmetric risk profile. The Swiss economy is relatively strong and we see Swiss bonds as vulnerable to attempts to normalise monetary policy by a Swiss National Bank increasingly concerned by the strength of the housing market. Elsewhere we are more positive on Australian and Canadian duration on a relative basis. In our view, both economies are vulnerable to a housing market correction after very strong recent performance.
Investment Grade (IG) Corporate Debt		 Geopolitical turmoil and trade issues have spilled over into the credit markets, causing IG spreads to widen slightly in recent months. Although we do not believe that a sharp demand slowdown is imminent, we retain a neutral view on credit.
High Yield Bonds		 Current default rates in High Yield are very low by historical standard. Given the relatively positive economic backdrop, we do not expect any material pick-up in US corporate debt defaults in the near-term. However, while spreads have widened in recent weeks, we do not yet view the risk/ reward as attractive.
Emerging Markets Debt US dollar Local currency		 Spreads on EM debt relative to US treasuries have widened substantially in the face of higher geopolitical risks, a strengthening USD and higher USD funding rates – sparking particular fears for EM countries with large external funding requirements. Nonetheless, we see continued strong demand for EM debt's attractive real yield on a selective basis.
Currency		 We expect global growth to re-synchronize over coming quarters, with ex-US economies showing initial signs of stabilization. We anticipate capital will flow from the US into earlier-cycle economies, especially as the USD remains somewhat expensive on a real trade-weighted basis. Elsewhere, we continue to see strong valuation support for the JPY.

For marketing and information purposes by UBS. For global professional / qualified / institutional clients and investors and US retail clients and investors.

This document does not replace portfolio and fund-specific materials. Commentary is at a macro or strategy level and is not with reference to any registered or other mutual fund.

Americas

The views expressed are a general guide to the views of UBS Asset Management as of September 30, 2018. The information contained herein should not be considered a recommendation to purchase or sell securities or any particular strategy or fund. Commentary is at a macro level and is not with reference to any investment strategy, product or fund offered by UBS Asset Management. The information contained herein does not constitute investment research, has not been prepared in line with the requirements of any jurisdiction designed to promote the independence of investment research and is not subject to any prohibition on dealing ahead of the dissemination of investment research. The information and opinions contained in this document have been compiled or arrived at based upon information obtained from sources believed to be reliable and in good faith. All such information and opinions are subject to change without notice. Care has been taken to ensure its accuracy but no responsibility is accepted for any errors or omissions herein. A number of the comments in this document are based on current expectations and are considered "forward-looking statements." Actual future results, however, may prove to be different from expectations. The opinions expressed are a reflection of UBS Asset Management's best judgment at the time this document was compiled, and any obligation to update or alter forward-looking statements as a result of new information, future events or otherwise is disclaimed. Furthermore, these views are not intended to predict or guarantee the future performance of any individual security, asset class or market generally, nor are they intended to predict the future performance of any UBS Asset Management account, portfolio or fund.

EMEA

The information and opinions contained in this document have been compiled or arrived at based upon information obtained from sources believed to be reliable and in good faith, but is not guaranteed as being accurate, nor is it a complete statement or summary of the securities, markets or developments referred to in the document. UBS AG and / or other members of the UBS Group may have a position in and may make a purchase and / or sale of any of the securities or other financial instruments mentioned in this document. Before investing in a product please read the latest prospectus carefully and thoroughly. Units of UBS funds mentioned herein may not be eligible for sale in all jurisdictions or to certain categories of investors and may not be offered, sold or delivered in the United States. The information mentioned herein is not intended to be construed as a solicitation or an offer to buy or sell any securities or related financial instruments. Past performance is not a reliable indicator of future results. The performance shown does not take account of any commissions and costs charged when subscribing to and redeeming units. Commissions and costs have a negative impact on performance. If the currency of a financial product or financial service is different from your reference currency, the return can increase or decrease as a result of currency fluctuations. This information pays no regard to the specific or future investment objectives, financial or tax situation or particular needs of any specific recipient. The details and opinions contained in this document are provided by UBS without any guarantee or warranty and are for the recipient's personal use and information purposes only. This document may not be reproduced, redistributed or republished for any purpose without the written permission of UBS AG. This document contains statements that constitute "forward-looking statements", including, but not limited to, statements relating to our future business development. While these forward-looking statements represent our judgments and future expectations concerning the development of our business, a number of risks, uncertainties and other important factors could cause actual developments and results to differ materially from our expectations.

UΚ

Issued in the UK by UBS Asset Management (UK) Ltd. Authorised and regulated by the Financial Conduct Authority.

APAC

This document and its contents have not been reviewed by, delivered to or registered with any regulatory or other relevant authority in APAC. This document is for informational purposes and should not be construed as an offer or invitation to the public, direct or indirect, to buy or sell securities. This document is intended for limited distribution and only to the extent permitted under applicable laws in your jurisdiction. No representations are made with respect to the eligibility of any recipients of this document to acquire interests in securities under the laws of your jurisdiction. Using, copying, redistributing or republishing any part of this document without prior written permission from UBS Asset Management is prohibited. Any statements made regarding investment performance objectives, risk and/or return targets shall not constitute a representation or warranty that such objectives or expectations will be achieved or risks are fully disclosed. The information and opinions contained in this document is based upon information obtained from sources believed to be reliable and in good faith but no responsibility is accepted for any misrepresentation, errors or omissions. All such information and opinions are subject to change without notice. A number of comments in this document are based on current expectations and are considered "forward-looking statements". Actual future results may prove to be different from expectations and any unforeseen risk or event may arise in the future. The opinions expressed are a reflection of UBS Asset Management's judgment at the time this document is compiled and any obligation to update or alter forward-looking statements as a result of new information, future events, or otherwise is disclaimed. You are advised to exercise caution in relation to this document. The information in this document does not constitute advice and does not take into consideration your investment objectives, legal, financial or tax situation or particular needs in any other respect. Investors should be aware that past performance of investment is not necessarily indicative of future performance. Potential for profit is accompanied by possibility of loss. If you are in any doubt about any of the contents of this document, you should obtain independent professional advice.

Australia

This document is provided by UBS Asset Management (Australia) Ltd, ABN 31 003 146 290 and AFS License No. 222605.

China

The securities may not be offered or sold directly or indirectly in the People's Republic of China (the "PRC"). Neither this document or information contained or incorporated by reference herein relating to the securities, which have not been and will not be submitted to or approved/ verified by or registered with the China Securities Regulatory Commission ("CSRC") or other relevant governmental authorities in the PRC pursuant to relevant laws and regulations, may be supplied to the public in the PRC or used in connection with any offer for the subscription or sale of the Securities in the PRC. The securities may only be offered or sold to the PRC investors that are authorized to engage in the purchase of Securities of the type being offered or sold. PRC investors are responsible for obtaining all relevant government regulatory approvals/licenses, verification and/or registrations themselves, including, but not limited to, any which may be required from the CSRC, the State Administration of Foreign Exchange and/or the China Banking Regulatory Commission, and complying with all relevant PRC regulations, including, but not limited to, all relevant foreign exchange regulations and/or foreign investment regulations.

Hong Kong

This document and its contents have not been reviewed by any regulatory authority in Hong Kong. No person may issue any invitation, advertisement or other document relating to the Interests whether in Hong Kong or elsewhere, which is directed at, or the contents of which are likely to be accessed or read by, the public in Hong Kong (except if permitted to do so under the securities laws of Hong Kong) other than with respect to the Interests which are or are intended to be disposed of only to persons outside Hong Kong or only to "professional investors" within the meaning of the Securities and Futures Ordinance (Cap. 571) and the Securities and Futures (Professional Investor).

Japan

This document is for informational purposes only and is not intended as an offer or a solicitation to buy or sell any specific financial products, or to provide any investment advisory/management services.

Korea

The securities may not be offered, sold and delivered directly or indirectly, or offered or sold to any person for re-offering or resale, directly or indirectly, in Korea or to any resident of Korea except pursuant to the applicable laws and regulations of Korea, including the Capital Market and Financial Investment Business Act and the Foreign Exchange Transaction Law of Korea, the presidential decrees and regulations thereunder and any other applicable laws, regulations or rules of Korea. UBS Asset Management has not been registered with the Financial Services Commission of Korea for a public offering in Korea nor has it been registered with the Financial Services Commission for distribution to non-qualified investors in Korea.

Malaysia

This document is sent to you, at your request, merely for information purposes only. No invitation or offer to subscribe or purchase securities is made by UBS Asset Management as the prior approval of the Securities Commission of Malaysia or other regulatory authorities of Malaysia have not been obtained. No prospectus has or will be filed or registered with the Securities Commission of Malaysia.

Singapore

This document has not been registered with the Monetary Authority of Singapore pursuant to the exemption under Section 304 of the SFA. Accordingly, this document may not be circulated or distributed, nor may the Securities be offered or sold, whether directly or indirectly, to any person in Singapore other than (i) to an institutional investor pursuant to Section 304 of the SFA.

Taiwan

This document and its contents have not been reviewed by, delivered to or registered with any regulatory or other relevant authority in the Republic of China (R.O.C.). This document is for informational purposes and should not be construed as an offer or invitation to the public, direct or indirect, to buy or sell securities. This document is intended for limited distribution and only to the extent permitted under applicable laws in the Republic of China (R.O.C.). No representations are made with respect to the eligibility of any recipients of this document to acquire interests in securities under the laws of the Republic of China (R.O.C.).

Source for all data and charts (if not indicated otherwise): UBS Asset Management

The key symbol and UBS are among the registered and unregistered trademarks of UBS.

© UBS 2018. The key symbol and UBS are among the registered and unregistered trademarks of UBS. All rights reserved. AMMA-385 10/18 www.ubs.com/am

